

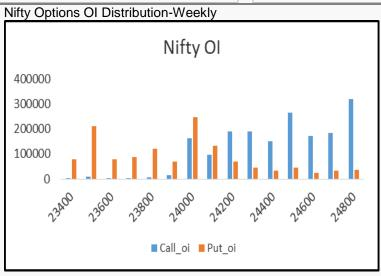
Daily Derivative Report

07TH Aug 2024

Nifty Futures	View
Nifty Active Futures	24056.9
Nifty Active Futures OI	15004150
Change in OI	-11,28,925
Premium / Discount	64.35
Inference	Long_Unwinding

Volatility							
India VIX Index	18.74						
Nifty ATM Call IV	16.64						
Nifty ATM Put IV	20.1						
PCR Index NIFTY	0.49						
PCR Index BANKNIFTY	0.52						

BankNifty Futures View	N
BankNifty Active Futures	49919.2
BankNifty Active Futures OI	3335235
Change in OI	1,25,070
Premium / Discount	170.90
Inference	Short_Buildup



HIGHLIGHTS:

Nifty Futures closed at 24057 yesterday on a negative note, with a price Cut of 0.19% and 7% decrease in the open interest, indicating a Long Unwinding.

It closed at a premium of 64 points compared to its previous day's premium of 47 points.

Bank Nifty closed at 49919 yesterday on a negative note with price cut of 0.59% & 3.90% increase in open interest indicating Short Build Up.

It closed at a premium of 171 points compared to its previous day's increase of 123 points.

In Yesterday's Trading Session FII's

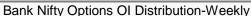
Sold Index Futures to the tune of 2031.16 Cr, Bought Index Option worth 46488.56 Cr, Sold Stock Futures to the tune of 1308.87 Cr,

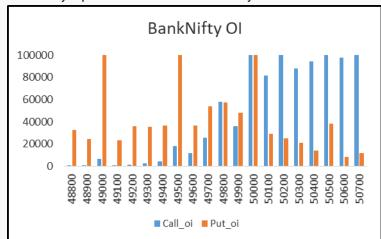
Sold Stock Options to the tune of 2004.44 Cr, Net Bought in the derivative segment to the tune of 41144.09 Cr.

In Cash Segment

FII Sold 3,531.24 Cr & DII Bought 3,357.45 Cr.

The India VIX index is at 18.74 vs 20.37, ATM CE IV 16.64 & PE IV 20.10





Index options PCR is at 0.49 v/s 0.46 to its previous day closing.

Nifty Put options OI distribution shows that 24000 has the highest OI concentration followed by 23500 and 23800 which may act as support for current expiry.

Nifty Call options OI shows that 24800 has the highest OI followed by 24500 which may act as resistance for current expiry.

BankNifty Put options OI distribution shows that 49000 has the highest OI concentration followed 49500 which may act as support for the current expiry.

BankNifty Call strike 50500 followed by 51000 witnessed significant OI concentration and may act as resistance for the current expiry.

SECURITIES IN BAN PERIOD: ABCAPITAL, BSOFT, CHAMBLFERT, GNFC,GRANULES, HINDCOPPER, INDIACEM INDIAMART, LICHSGFIN, MANAPPURAM, RBLBANK

Stock Futures - Long Build

Symbol	Open Interest	% Chg	Future Price	% Chg
DEEPAKNTR	2099400	11.03%	3018.9	1.80%
GODREJCP	7710500	10.93%	1466.65	0.36%
TORNTPHARM	1699000	8.81%	3200.4	0.81%
LALPATHLAB	1079700	6.92%	3091.9	0.11%

Stock Futures - Short Build Up

Symbol	Open Interest	% Chg	Future Price	% Chg
LICHSGFIN	35646000	11.39%	646.5	-5.05%
TVSMOTOR	5317200	8.62%	2483.35	-0.55%
CANFINHOME	5902650	5.27%	770.6	-1.83%
MOTHERSON	139926800	5.02%	175.1	-0.44%



Nifty 50 Open Interest (OI) Dashboard - Support / Resistance

HIGHEST OPEN INTEREST IN NIFTY 50 - STOCKS CE & PE							
NIFTY 50	CE STRIKE	CE OI	CMP	PE Strike	PE OI		
ADANIENT	3200	2343600	3081	3200	1280400		
ADANIPORTS	1600	3679200	1501.95	1500	1281200		
APOLLOHOSP	6800	133750	6678.05	6000	48625		
ASIANPAINT	3200	752600	3115.55	3000	341800		
AXISBANK	1200	6102500	1132.4	1100	1810000		
BAJAJ-AUTO	10000	140850	9456.5	9000	63600		
BAJAJFINSV	1700	830500	1568.15	1600	404000		
BAJFINANCE	7000	829625	6558.2	6600	449250		
BHARTIARTL	1500	3341625	1443.15	1420	1139525		
BPCL	360	6274800	335.55	300	2692800		
BRITANNIA	6500	209600	5875.55	5700	133400		
CIPLA	1600	1404000	1535.95	1500	651300		
COALINDIA	550	6415500	497.2	450	3183600		
DIVISLAB	5000	227200	4851.15	4500	116000		
DRREDDY	7000	189125	6839.3	6500	251750		
EICHERMOT	5000	371000	4614.95	4600	142275		
GRASIM	2800	316000	2634.1	2800	255500		
HCLTECH	1640	826000	1590	1600	400050		
HDFCBANK	1700	9873600	1609.7	1600	4734950		
HDFCLIFE	720	2339700	683.3	700	679800		
HEROMOTOCO	5600	313050	5196.15	5000	124800		
HINDALCO	700	2882600	609.95	600	1757000		
HINDUNILVR	2800	1457400	2756.65	2700	1099500		
ICICIBANK	1220	5240900	1162.25	1150	1371300		
INDUSINDBK	1500	1549500	1388.5	1400	1013500		

HIGHEST OPEN INTEREST IN NIFTY 50 - STOCKS CE & PE								
NIFTY 50	CE STRIKE	CE OI	CMP	PE Strike	PE OI			
INFY	1900	2668800	1760.05	1700	1535600			
ITC	500	13633600	489.05	500	3467200			
JSWSTEEL	960	1626750	886.25	800	456975			
KOTAKBANK	1840	1818800	1775.15	1800	684000			
LT	3800	1248300	3591.05	3500	634050			
LTIM	5700	184500	5472.85	5300	74250			
M&M	3000	2014950	2647.25	2600	636650			
MARUTI	14000	681700	12188.95	12000	249050			
NESTLEIND	2500	487600	2517.8	2500	270600			
NTPC	430	10798500	412.6	400	2910000			
ONGC	350	17359650	305.35	310	4096400			
POWERGRID	350	4366800	339.95	340	2286000			
RELIANCE	3000	5178750	2917.9	3000	2090750			
SBILIFE	1800	432375	1682.95	1600	154875			
SBIN	900	11844750	801.2	800	5315250			
SUNPHARMA	1780	3105200	1714.65	1700	894250			
TATACONSUM	1220	1042872	1192.25	1214.9	485184			
TATAMOTORS	1200	10611150	1014.25	1100	2425500			
TATASTEEL	170	48933500	151.2	150	18518500			
TCS	4400	819525	4194.4	4200	455875			
TECHM	1560	789600	1488.2	1400	489000			
TITAN	3500	991725	3355.5	3500	291550			
ULTRACEMCO	12000	190000	11389.45	11000	67600			
UPL	600	2925000	535.4	550	999700			
WIPRO	600	6508500	492.25	500	2667000			

Participant wise Change in Open Interest for Today.

PARTICIPANT WISE OPEN INTEREST									
FII	TODAY	PREV DAY	NET	Net 1 Day Ago	DII	TODAY	PREV DAY	NET	Net 1 Day Ago
INDEX FUT	-31466	-34924	78719	110185	INDEX FUT	11082	-533	-79838	-90920
INDEX CALL	317131	-159074	526769	209638	INDEX CALL	0	0	2078	2078
INDEX PUT	380866	-104119	750382	369516	INDEX PUT	2696	24299	408374	405678
STK FUT	-19249	11941	624353	643602	STK FUT	-5922	-36208	-2880500	-2874578
CLIENTS	TODAY	PREV DAY	NET	Net 1 Day Ago	PRO	TODAY	PREV DAY	NET	Net 1 Day Ago
INDEX FUT	28193	26389	5474	-22719	INDEX FUT	-7809	9068	-4355	3454
INDEX CALL	-159908	613063	244007	403915	INDEX CALL	-157223	-453989	-772854	-615631
INDEX PUT	-332419	281872	-973251	-640832	INDEX PUT	-51143	-202052	-185505	-134362
STK FUT	12233	-28206	1868385	1856152	STK FUT	12938	52473	387762	374824



Disclaimer & Disclosures:

Axis Securities Limited is a subsidiary company of Axis Bank Ltd. Axis Bank Ltd. is a listed public company and one of India's largest private sector bank and has its various subsidiaries engaged in businesses of Asset management, NBFC, Merchant Banking, Trusteeship, Venture Capital, Stock Broking, the details in respect of which are available on www.axisbank.com.

Axis Securities Limited, is registered as a

- Stock Broker, Depository Participant, Portfolio Manager, Investment Adviser and Research Analyst with Securities and Exchange Board of India
- Corporate Agent with Insurance Regulatory and Development Authority of India
- · Point of Presence with Pension Fund Regulatory and Development Authority
- Distributor for Mutual Funds with AMFI

Registration Details:

SEBI Single Reg. No.- NSE, BSE,MSEI, MCX & NCDEX – INZ000161633 | SEBI Depository Participant Reg. No. IN-DP-403-2019 | Portfolio Manager Reg. No. INP000000654 | Investment Advisor Reg No. INA000000615 | SEBI-Research Analyst Reg. No. INH000000297 | IRDA Corporate Agent (Composite) Reg. No. CA0073 | PFRDA – POP Reg. No. POP387122023 | Mutual Fund Distributor ARN-64610.

Compliance Officer Details: Name - Mr. Jatin Sanghani, Tel No. - 022-68555574, Email id - compliance.officer@axisdirect.in.

Registered Office Address - Axis House, 8th Floor, Wadia International Centre, P.B. Marg, Worli, Mumbai-400025.

Corporate Office Address – Axis Securities Limited, Unit No.002 A, Ground Floor, Agastya Corporate Park- Piramal Realty, Near Phoenix Market City Mall, Kurla (W), Mumbai – 400070

Administrative office address: Aurum Q Parć, Q2 Building, Unit No. 1001, 10th Floor, Level – 6, Plot No. 4/1 TTC, Thane – Belapur Road, Ghansoli, Navi Mumbai, Pin Code – 400710.

In case of any grievances please call us at 022-40508080 or write to us helpdesk@axisdirect.in.

We hereby declare that our activities were neither suspended nor we have defaulted with any stock exchange authority with whom we are registered in last five years. However, SEBI, Exchanges, Clearing Corporations and Depositories etc. have conducted the routine inspection and based on their observations have issued advise/warning/show cause notices/deficiency letters/ or levied penalty or imposed charges for certain deviations observed in inspections or in normal course of business, as a Stock Broker / Depository Participant/Portfolio Manager. We have not been debarred from doing business by any Stock Exchange / SEBI or any other authorities; nor has our certificate of registration been cancelled by SEBI at any point of time.

Investments in securities market are subject to market risks. Read all the related documents carefully before investing.

By referring to any particular sector, Axis Securities does not provide any promise or assurance of favourable view for a particular industry or sector or business group in any manner.

Registration granted by SEBI, membership of BASL (in case of IAs) and certification from NISM in no way guarantee performance of the intermediary or provide any assurance of returns to investors. None of the research recommendations promise or guarantee any assured, minimum or risk-free return to the investors. Our research should not be considered as an advertisement or advice, professional or otherwise. This research report and its respective content by Axis Securities made available on this page or otherwise do not constitute an offer to sell or purchase or subscribe for any securities or solicitation of any investments or investment services for the residents of Canada and / or USA or any jurisdiction where such an offer or solicitation would be illegal.

Subject company(ies) may have been client during twelve months preceding the date of distribution of the research report. Derivatives are a sophisticated investment device. The investor is requested to take into consideration all the risk factors before actually trading in derivative contracts.

Past performance should not be taken as an indication or guarantee of future performance, and no representation or warranty, express or implied, is made regarding future performance. Information, opinions and estimates contained in this report reflect a judgment of its original date of publication by ASL and are subject to change without notice. The price, value of and income from any of the securities or financial instruments mentioned in this report can fall as well as rise. The value of securities and financial instruments is subject to exchange rate fluctuation that may have a positive or adverse effect on the price or income of such securities or financial instruments.

The information and opinions in this report have been prepared by Axis Securities and are subject to change without any notice. The report and information contained herein is strictly confidential and meant solely for the selected recipient and may not be altered in any way, transmitted to, copied or distributed, in part or in whole, to any other person or to the media or reproduced in any form, without prior written consent of Axis Securities. The report must not be used as a singular basis of any investment decision. The views herein are of a general nature and do not consider the risk appetite, investment objective or the particular circumstances of an individual investor. The investor is requested to take into consideration all the risk factors including their financial condition, suitability to risk return profile and the like and take professional advice before investing.

While we would endeavor to update the information herein on a reasonable basis, Axis Securities is under no obligation to update or keep the information current. Also, there may be regulatory, compliance or other reasons that may prevent Axis Securities from doing so. Non-rated securities indicate that rating on a particular security has been suspended temporarily and such suspension is in compliance with applicable regulations and/or Axis Securities policies, in circumstances where Axis Securities might be acting in an advisory capacity to this company, or in certain other circumstances.



Disclaimer & Disclosures:

This report is based on information obtained in good faith from public sources and sources believed to be reliable, but no independent verification has been made nor is its accuracy or completeness guaranteed. This report and information herein is solely for informational purpose and shall not be used or considered as an offer document or solicitation of offer to buy or sell or subscribe for securities or other financial instruments. Though disseminated to all the customers simultaneously, not all customers may receive this report at the same time. Axis Securities will not treat recipients as customers by virtue of their receiving this report. Nothing in this report constitutes investment, legal, accounting and tax advice or a representation that any investment or strategy is suitable or appropriate to your specific circumstances. The securities discussed and opinions expressed in this report may not be suitable for all investors, who must make their own investment decisions, based on their own investment objectives, financial positions and needs of specific recipient. This may not be taken in substitution for the exercise of independent judgment by any recipient. The recipient should independently evaluate the investment risks. The value and return on investment may vary because of changes in interest rates, foreign exchange rates or any other reason. Axis Securities accepts no liabilities whatsoever for any loss or damage of any kind arising out of the use of this report. Past performance is not necessarily a guide to future performance. Investors are advised to see Risk Disclosure Document to understand the risks associated before investing in the securities markets. Actual results may differ materially from those set forth in projections. Forward-looking statements are not predictions and may be subject to change without notice. Axis Securities or its associates might have managed or co-managed public offering of securities for the subject company or might have been mandated by the subject company for any other assignment in the past twelve months. Axis Securities or its associates might have received any compensation from the companies mentioned in the report during the period preceding twelve months from the date of this report for services in respect of managing or co-managing public offerings, corporate finance, investment banking or merchant banking, brokerage services or other advisory service in a merger or specific transaction. Axis Securities or its associates might have received any compensation for products or services other than investment banking or merchant banking or brokerage services from the companies mentioned in the report in the past twelve months. Axis Securities encourages independence in research report preparation and strives to minimize conflict in preparation of research report. Axis Securities or its associates or its analysts did not receive any compensation or other benefits from the companies mentioned in the report or third party in connection with preparation of the research report. Accordingly, neither Axis Securities nor Research Analysts and / or their relatives have any material conflict of interest at the time of publication of this report. Please note that Axis Securities has a proprietary trading desk. This desk maintains an arm's length distance with the Research team and all its activities are segregated from Research activities. The proprietary desk operates independently, potentially leading to investment decisions that may deviate from research views.

Compensation of our Research Analysts is not based on any specific merchant banking, investment banking or brokerage service transactions.

Research Analyst may have served as an officer, director or employee of subject company(ies). Axis Securities or Research Analysts or their relatives do not own 1% or more of the equity securities of the Company mentioned in the report as of the last day of the month preceding the publication of the research report. Since associates of Axis Securities and Axis Securities as an entity are engaged in various financial service businesses, they might have financial interests or actual/beneficial ownership of one percent or more or other material conflict of interest in various companies including the subject company/companies mentioned in this report. Axis Securities may have issued other reports that are inconsistent with and reach different conclusion from the information presented in this report. Certain transactions including those involving futures, options and other derivatives as well as non-investment grade securities - involve substantial risk and are not suitable for all investors. Reports based on technical analysis centres on studying charts of a stock's price movement and trading volume, as opposed to focusing on a company's fundamentals and as such, may not match with a report on a company's fundamentals.

We and our affiliates/associates, officers, directors, and employees, Research Analyst(including relatives) worldwide may: (a) from time to time, have long or short positions in, and buy or sell the securities thereof, of company (ies) mentioned herein or (b) be engaged in any other transaction involving such securities and earn brokerage or other compensation or act as a market maker in the financial instruments of the subject company/company (ies) discussed herein or act as advisor or lender / borrower to such company (ies) or have other potential/material conflict of interest with respect to any recommendation and related information and opinions at the time of publication of Research Report or at the time of public appearance. Axis Securities may have proprietary long/short position in the above mentioned scrip(s) and therefore may be considered as interested. This should not be construed as invitation or solicitation to do business with Axis Securities. Axis Securities is also a Portfolio Manager. Portfolio Management Team (PMS) takes its investment decisions independent of the PCG research and accordingly PMS may have positions contrary to the PCG research recommendation.

List of Research Analyst

Sr. No	Name	Designation	E-mail
1	Rajesh Palviya SVP Research (Head Technical & Derivatives)		rajesh.palviya@axissecurities.in
2	Hemang Gor	Derivative Analyst	hemang.gor@axissecurities.in
3	Rahil Vora Derivative Analyst		rahil.vora@axissecurities.in



